

Engineered Innovation.



Weiler Facility

- Started with 40,000 sq. ft
- Added 20,000 sq. ft. in 2008
- Added 20,000 sq. ft. in 2009
- Purchased surrounding 30 acres in 2010
- Added 80,000 sq. ft. in 2011
- Added office building in 2012
- Added 140,000 sq. ft. in 2015
- Office expansion in 2017







WEILER Milton M E1650 ##### 1.00 E1650 Remixing Transfer Vehicle







Elevator

Variable Speed

- 1,000 TPH (907 MTPH) capacity
- 58" x 7" x .625" (147 cm x 18 cm x 1.6 cm) slats







Elevator Clean-Out

- Full-width drop down floor
- Simplified clean-out
- Chain inspection





Head Shaft

- Solid, one-piece machined head shaft
- Eliminates fatigue found at weld joints
- 24 bolts provide superior clamp load to hold sprockets in place





Drive Motors

- High-torque, direct-drive motors.
- Loop flush return system provides thermal relief
- Maximizes hydraulic efficiencies
- Extends seal life






Dump Assist

 Hydraulic moving floor assists in cleaning last remaining material from the truck









- One button push auto raises dump hopper while raising baffle
- Push button again to lower dump hopper and return baffle to operating position
- Dump speed is in relation to chain speed. Auto dump will pause if chain stops.

Auto Dump



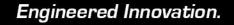


Baffle

- Hydraulic baffle controls the flow of material into the elevator
- Decal to indicate optimal operating position









Split Foot Shaft

Split foot shaft

- Separated center bearings for simplified service
- Protected, remote grease lines





Cast Augers

- 22" heavy-duty cast augers
- 1.25" thick
- Bolt protection
- Small replaceable segments for less cost per ton
- Replaceable leading edge helps clean high buildup corners





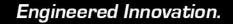
E2850B Remixing Transfer Vehicle

- 18" (46 cm) self-cleaning castor wheels maximize weight distribution
- Machined castor designed for the application
- Serviceable bearings

WEILER INNOVATION

Castor Wheels







Full-Width Clean-Out Door

- Full-width hydraulic clean-out door allows full access to augers
- Simplifies clean-out process
- Reduces wear on corner augers








E2850B/E1650 Remixing Transfer Vehicle Push Roller

Hydraulically extendable

Oscillating

- Strengthened integrated scrapers
- Easy-to-remove rollers
- Rounded design for smooth truck exchanges








E2850B Remixing Transfer Vehicle

Dual-Side Control Panels


- Front hopper control panels located on both sides of machine
- Allow operator complete control of dump hopper and elevator
- Push pad button controls for main functions





Elevator Raise Disable

- Sensor will not allow elevator to raise if it interferes with the pile in the storage hopper
- Prevents damage to elevator





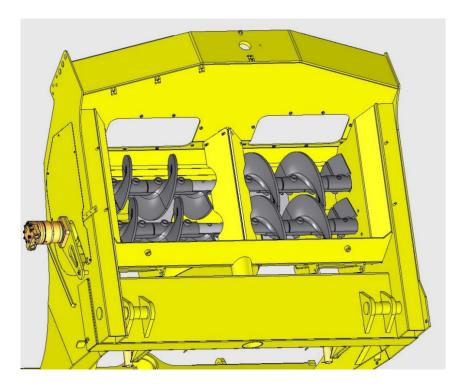
E1250B Remixing Transfer Vehicle

Remix Chamber

- Patented twin-interlaced auger system provides true remix
- Reduces particulate and thermal segregation

WEILER INNOVATION

 Processes 600 tons-per-hour (544 MTPH)








E1250B Remixing Transfer Vehicle

Effectiveness

Transfer/Remixing Device	Mean % Severe Thermal Segregation
No MTD/RTD	69.3%
Roadtec SB-2500	22.4%
Blaw-Knox MC-330	84.1%
Weiler E1250B	11.7%


*From NCAT Thermal Segregation: Causes and Effects on In-Place Density and Fatigue Performance of Asphalt Mixtures Study (May 2012)






Hopper Access

- 4 clam shell doors allow ground level access to hopper and remix augers for simplified service and clean-out
 - One latch allows only the rear door or both doors to open with the same control lever







Storage Elevator

- 600 TPH (544 MTPH) Capacity
- 35.25" x 7" x .625" (90 cm x 18 cm x 1.6 cm) slats
- Full-width, drop-down floor for simplified clean-out and chain inspection







Conveyor

- 600 TPH (544 MTPH) Capacity
- 36" x 5" x .475" (76 cm x 13 cm x 1.2 cm) slats
- Wider conveyor reduces amount of material in sprockets
- Swings 55° in either direction for offset paving, 10'6" (3.2 m) outside of machine
- Capable of lifting hopper insert





Conveyor

 Insulation helps reduce build up in cooler temperatures






Hydraulic Chain Tensioner

- Automatically sets proper chain tension every 40 hours of operation
- Keeps both sides of chain evenly tensioned

WEILER INNOVATION

 Proper chain tension extends the life of wear components







Variable Speed Conveyor

- Discharge conveyor speed adjusts with the speed of the storage elevator
- Reduces chain wear
- Reduces segregation by carrying larger volume of material at lower RPM vs. low volume at higher RPM





High Abrasion Conveyor Wear Plate

- High abrasion wear plate located below conveyor foot shaft
- Chromium Carbide






Conveyor Clean-Out

 Hydraulic, full-width drop-down floor

WEILER INNOVATION

 Simplifies clean-out and chain inspection







Conveyor Control Station

- Located at rear of machine
- Ground level control of storage and discharge conveyor chains for cleanout
- Ground level control of discharge conveyor for raising and placing paver hopper insert

WEILER INNOVATION






Fume Extraction

- Automatic, hydraulic front extraction tube
- Manual rear extraction tube easily reached from the operator platform







- Wheel motors and planetary drives
- 4-wheel drive

WEILER INNOVATION

- Shift-on-the fly 3 speed hydrostatic drive
- Rear steer option reduces inside turning radius from 30' to 14' (16' on E1650)
- Manual control rear steer for coordinated or crab steering
- Rear steering angle returns to center upon command

Powertrain and Rear Steer





Operator's Platform

- Hydraulically shifts 18" (24" on E1650 and E1250B) in either direction for increased visibility
- Control console pivots from left-to-right







E2850B Remixing Transfer Vehicle

- Cat C7.1 Tier 4 w/300 HP
- Cat C7.1 Tier 4 w/250 HP in E1650 and E1250B
- 150 gallon (568 L) fuel capacity (130-E1250B, 110-E1650)
- 100 gallon (379 L) hydraulic oil capacity (86-E1250B, 80-E1650)
- Large hood easily opens and closes with pressurized supports
- 2 large service doors provide access to pumps and radiator

Engine and Access







Simplified Service

- Numbered and color coded wires
- Braided electrical harnesses

WEILER INNOVATION

Uniform hose routing







Internal Spray Down


- Internal spray nozzles for augers, chains, sprockets and storage hopper
- Includes separate 32 gallon spray down tank





Tire Spray Down

- 2 spray nozzles for each tire & 1 nozzle for each castor wheel
- Programmable spray interval
- Requires internal spray down system



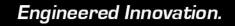


Auto Greaser

- Automatically greases 45 locations
- Data logger available



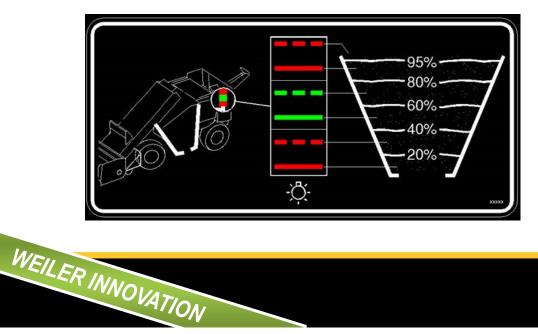







Storage Hopper Management System

- Indicates level of material in storage hopper
- Operator sees % readout on controller







Distance Control System

- Maintains a set distance between the transfer vehicle and paver
- Engage from a stopped or moving position
- Propel lever/potentiometer controls distance
- "Time Out" safety feature







Paver Hopper Management

 Manages output of elevator and conveyor via sonic sensor that reads the pile in the hopper insert

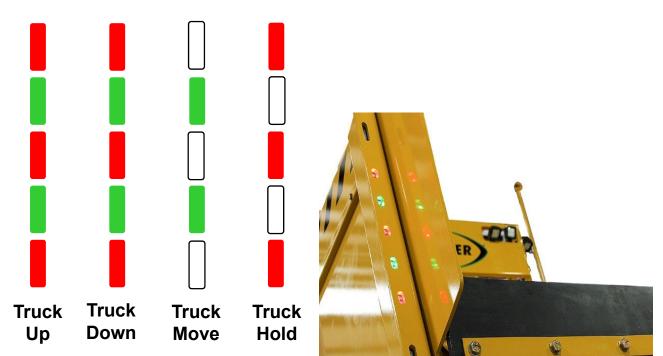






Truck Signal Lights

- Feature 5 patterned LED lights to communicate with trucks
- Truck up, truck down, truck move and truck hold
- Top and bottom running lights continuously on
- Controls located on operator platform and both dump hopper control stations






- Features 3 wireless cameras (4 on the E1650 and E1250B)
- Monitor mounts above steering wheel with multiple viewing options
- Lockable storage for monitor



Camera System





Paver Hopper Insert

- 13 ton (11.8 metric ton) universal paver hopper insert
- 5 ton (4.5 metric ton) and 8 ton (7.3 metric ton) extensions
- Adjustable to various paver conveyor styles









